

## Timbuktu Earrings

Surprisingly easy and fast-to-make beaded earrings with new Matubo Nib-Bit



Difficulty: Intermediate

Material (for one pair of earrings):

Matubo NIB-BIT (16 pcs)

Matubo 7/0 (8 pcs)

Matubo Superduo (21 pcs)

11/0 Japanese seed beads (16 pcs)

15/0 Japanese seed beads (approx. 0,3 gram)


Earring components, jump rings

Beading needle and thread (Nymo, Fireline)

1 | Design and tutorial by Nela Kábelová (www.gianelle.beadforum.cz)



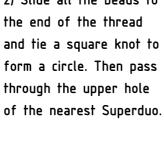
1) String one 11/0, one Superduo, one 11/0, one Superduo ... total four of each.

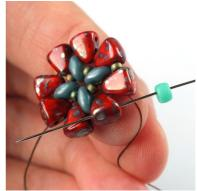


2) Slide all the beads to



7) In the gap above the Superduo add one 11/0 and pass through the upper hole of the next NB bead.






8) In the corner add one 7/0 and pass through the upper hole of the next NB bead.



3) Add two NB beads (narrow end) and pass through the upper hole of the next Superduo in the row.



9) Repeat steps 7 and 8...



4) Repeat step 3, until you reach the end of the row..



5) At the end of the row add the last two NB beads, pass through the upper hole of the last Superduo and then through the lower hole of the next NB bead.



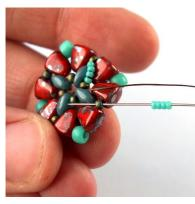
10) ... until you reach the end of the row. At the end of the row add one last 7/0, pass through the upper hole of the last NB bead and through the first 11/0 you added in this row.



6) Then pass back through the upper hole of the same NB bead.



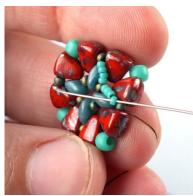
11) Add four 15/0s and pass through the nearest 11/0 in the center of the earring.



12) Add four 15/0s and pass through the nearest 11/0 in the outer row of the earring.



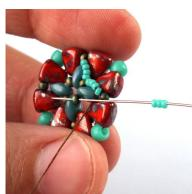
17) ... and through the nearest 11/0 and through the upper hole of the next NB bead.



13) Pass back through the last 15/0 from the previous step.




18) Skip the 7/0 in the corner and then pass through the upper hole of the next NB bead, the next 11/0 and one more NB bead.



14) Add three more 15/0s and pass through the nearest 11/0 in the center of the earring.




19) Repeat step 18, until you reach the end of the row. Keep your tension very tight.



15) Repeat steps 12-14, until you reach the end of the row.



20) Weave through the last row one more time, but in each corner add one 15/0 (to cover the thread from the previous row.



16) At the end of the row add the last three 15/0s and pass through the first 15/0 you added in this row...



21) The earring is finished. Tie a few half-hitch knots and cut off all the remaining thread. Use a jump ring to attach an earring component of your choice.

## Colorways



Matubo NIB-BIT 93140/43400
Matubo Superduo 63130/85001
Matubo 7/0 63130/84110
11/0 Miyuki Seed Beads 2008
Matte Met. Patina Iris
15/0 Miyuki Seed Beads 412
Opaque Turquoise Green



Matubo NIB-BIT 53420/84110

Matubo Superduo 63030/85001

Matubo 7/0 53420

11/0 Miyuki Seed Beads 2038

Matte Slate Blue

15/0 Miyuki Seed Beads 4482

Duracoat Opaque Dyed Faded

Denim



Matubo NIB-BIT 33050/15001

Matubo Superduo 63130

Matubo 7/0 63130/84110

11/0 Miyuki Seed Beads 457

Metallic Dark Bronze

15/0 Miyuki Seed Beads 4204

Duracoat Galvanized Champagne



Matubo NIB-BIT 63130/84110

Matubo Superduo 02010/24109

Matubo 7/0 03000/29123

11/0 Miyuki Seed Beads 457L

Metallic Light Bronze

15/0 Miyuki Seed Beads 457

Metallic Dark Bronze



Matubo NIB-BIT 23980/24206

Matubo Superduo 93200/15780

Matubo 7/0 93200/15780

11/0 Miyuki Seed Beads 4212

Duracoat Galvanized Dk. Berry

15/0 Miyuki Seed Beads 4212

Duracoat Galvanized Dk. Berry



Matubo NIB-BIT 93140/43400
Matubo Superduo 63130
Matubo 7/0 63130/84110
11/0 Miyuki Seed Beads 4221F
Duracoat Galv. Matte Lt. Pewter
15/0 Miyuki Seed Beads 4221
Duracoat Galv. Lt. Smokey Pewter



Matubo NIB-BIT 00030/98842
Matubo Superduo 13020/85001
Matubo 7/0 23980/27133
11/0 Miyuki Seed Beads 2005
Matte Metallic Raspberry Iris
15/0 Miyuki Seed Beads 1428
S/L Wine



Matubo NIB-BIT 93140/85001

Matubo Superduo 63130

Matubo 7/0 23980/14415

11/0 Miyuki Seed Beads 4202F

Duracoat Galvanized Matte Gold

15/0 Miyuki Seed Beads 4202

Duracoat Galvanized Gold



Matubo NIB-BIT 03000/65401

Matubo Superduo 23980/79080

Matubo 7/0 03000/43400

11/0 Miyuki Seed Beads 4221F

Duracoat Galv. Matte Lt. Pewter

15/0 Miyuki Seed Beads 492FR

Matte Opaque Cream AB