

PRECIOSA ORNELA presents the new PRECIOSA Ripple™ pressed bead from the PRECIOSA Traditional Czech Beads brand.

### PRECIOSA Ripple™

ART No.: 111 01 351

SIZE: 12 mm









#### **BEAD SHOP ZÁSADA**

468 25 Zásada +420 488 117 743 beadshop@preciosa.com 50°41'49 N, 15°15'55 E

#### **GLASS SHOP DESNÁ**

Krkonošská, 468 61 Desná +420 488 117 525 glassshop@preciosa.com 50°45'41 N, 15°19'7 E

preciosa-ornela.com facebook.com/PreciosaOrnela

March 2015 © PRECIOSA ORNELA, a.s.





# **PRIMROSES**

EARRINGS MADE WITH THE PRECIOSA Ripple™ PRESSED BEAD



**PRIMROSES** 

#### EARRINGS MADE WITH THE PRECIOSA Ripple™ PRESSED BEAD

PRECIOSA ORNELA presents a new pressed bead known as **PRECIOSA Ripple™** under the PRECIOSA Traditional Czech Beads brand. The circular bead with a 12 mm diameter has a centrally located hole and an undulating surface on both sides. The identical profile of both sides of the bead enable its 100% use during the application of a series of ten new types of combined, dual color vacuum decorations called **California**. The undulating surface of the bead causes a ripple to pass through the metallic decoration in both the shiny and matt finish. The centrally located hole predestines this bead to be used in combination with seed beads or other suitable beads during stringing or embroidery.

The combination of the round rippled bead known as PRECIOSA Ripple™ with the square two-hole Tila bead and delicate rocailles has led to the creation of an enchanting spring primrose long earrings.

## Materials and Tools: Earrings:

PRECIOSA Ripple™ (**Rip**) 111 01 351; 12 mm; 00030/98848 (8x)

PRECIOSA Rocailles (**R**9, **R**12) 331 19 001; 9/0; 59142 (2 g)

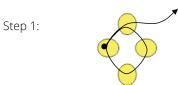
331 19 001; 12/0; 46102 (1 g)

Pressed beads Tila (**PT**) 111 30 516; 6 mm; 02020/21402; (32x)

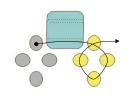
Earhooks (2 ks); needles no. 12; Fireline 0,12 mm



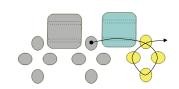
#### **Procedure:**



Step 2:



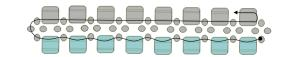
Step 3:



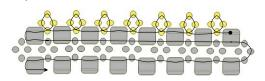
Step 4:



Step 5:

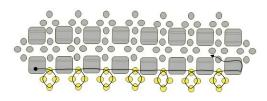


#### Step 6:




PRECIOSA | Traditional Czech Beads

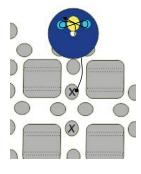
Step 7:



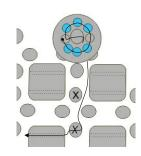
Step 8:



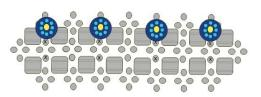
Step 9:



Step 10:



Step 11:



Step 12:

