

*Finished Size : approx. 11 x 18.5 cm (including metal findings and chains)

: 58 columns x 124 rows of beaded sheet

*Tools: Scissors, Ruler, Scotch tapes, Pliers, Long-nose pliers

Materials

Beading Needles Delica Beads Size 11/0 (100g = approx. 20,000 pcs)

DB310 : 1409 pcs DB721 : 736pcs DB794 : 941pcs DB1133 : 4106pcs

Copper Wire /Brown Color/ 1.05mm diameter: 70cm Metal Chains/ Antique Copper color/ 1mm diameter: 40 cm Jump Rings/ Antique Copper color/ 2x3mm: 1pc Bead Loom (e.g. LM21R): 1pc Beading Thread /White color



Set 59 warp threads on a bead loom. Please follow the patterns as follows. Pattern1<za-251_mekazu1.pdf> Pattern2<za-251_zuan.pdf>



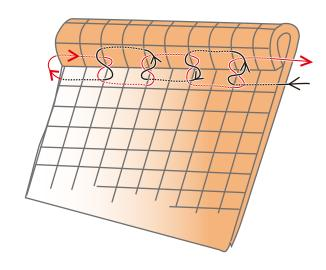
Make from 1st row until 124th row.



Finish weft threads and warp threads



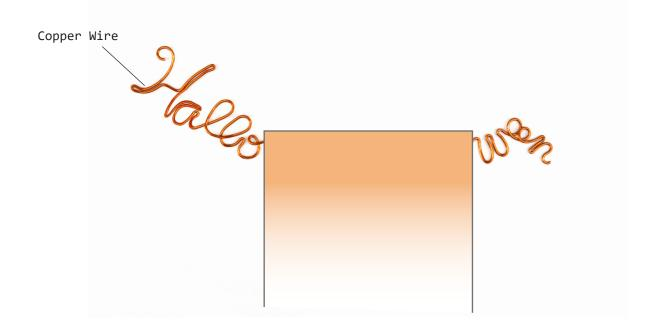
Connect 1st row with 30th row as follows.



Use 1 meter of double threads and connect 2 columns each. Knot threads at the beginning and the end, thread back into some beads holes to finish.



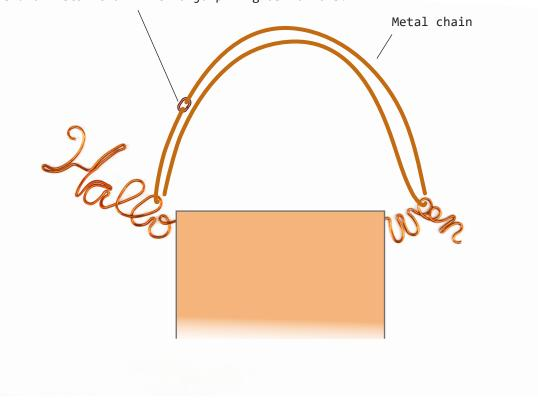
Use 70cm copper wire, bent the wire to make a message as follows. Pattern3<za-251_wire1pdf>





Use $40~\mathrm{cm}$ of metal chain. Connect the chain with the copper wire message as follows.

Connect each end of metal chain with a jump ring as follows.



Enjoy!!