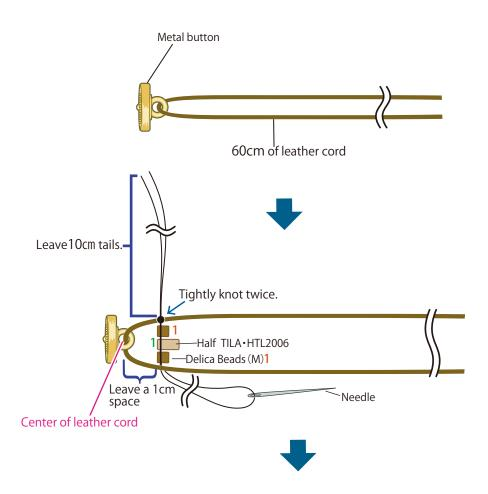




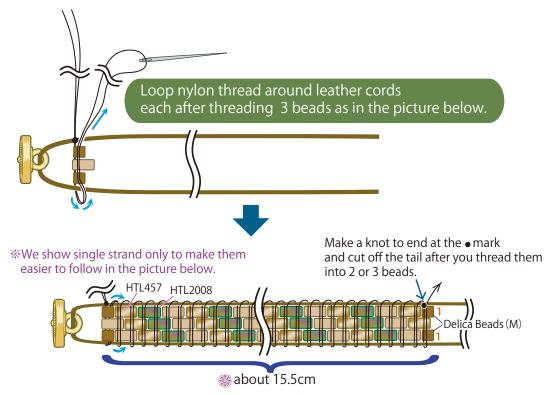
Finished size···Approx 17.5-19.5cm

Tools···Scissors · Ruler · Plier

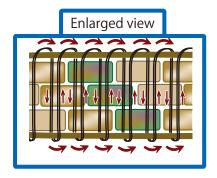
1)Use 3.7m of nylon thread and thread your needle with a double strand, then start stringing beads as in the picture below.







- **Please add or subtract beads to adjust *** to your desired length.
- •Glue both knots of the START and the END to fix them.
- •Cut off the tails you made at the beginning after you thread the tails into 2 or 3 beads.



2) Knot leather cords 3 times as in the picture below to make button holes and cut off the tails.

